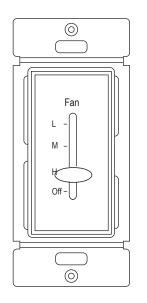
# **INSTALLATION INSTRUCTIONS**



# 17000-F3 warning

3-Speed Fan Control

Turn the POWER OFF at the circuit breaker before installing

Read and understand these instructions before installing. This device is intended for installation in accordance with the National Electric Code and local regulations. It is recommended that a qualified electrician performs this installation. Make sure to turn off

the circuit breaker or fuse(s).

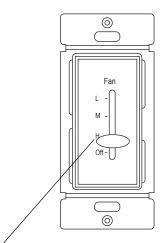
### DO NOT CONNECT NEUTRAL WIRES TO THIS CONTROLLER

#### Use copper wire only

"CAUTION - To Reduce The Risk of Overheating and Possible Damage to Other Equipment, Do Not Install to Control a Receptacle, a Motor-Operated Appliance a Fluorescent Light Fixture or a Transformer Supplied Appliance"

## WIRING

- 1. Turn Off Circuit Breaker
- 2. Connect the HOT wire to the BLACK wire on the switch.
- 3. Connect the FAN wire to the BROWN wire on the switch.
- 4. Connect GROUND wire to GREEN wire on the switch.
- 5. Mount the Fan Speed Control to the box with "UP" indicator pointing up.
- 6. Turn on Circuit Breaker.



### Fan control lever

**OPERATION** 

Slide the lever to any of the 3 speed settings or "Off" for control of fan only. The lever will have a noticable stop at each selection.

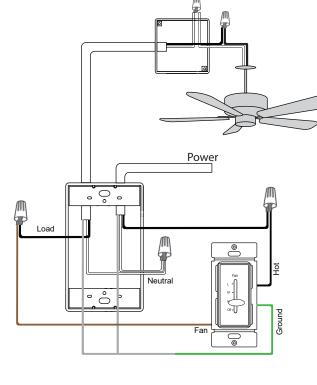
# SPECIFICATIONS

Voltage	
Load rating - 3 Speed Fan	2.5A
Operating Temperature	32°F-104°F

# **DESCRIPTION/ FEATURES**

The 17000-F3 Fan Control by Enerlites is designed to conveniently set the speed of a ceiling fan. The ceiling fan control provides convenient operation for fans with pull-chain controls. When installed, simply put your fan on the highest speed setting using the pull-chain control and then use the wall control to change the fan speeds and to turn it off.

- · Slider provides 3 speeds for fan, and switch turns fan onto preset level
- For use with designer style openings
- · Provides 3 quiet fan speeds for comfort
- · Easy installation and operation
- · For use with indoor ceiling paddle fans only



# WARRANTY INFORMATION

This device is warranted to be free of material and workmanship defects for 2 years from the date of purchase. Original receipt or proof of purchase from an authorized retailer must be presented upon warranty loaim. ALL caliams must be verified and approved by Enertites, Inc. Warranties from other Enertities products may vary. This warranty is nontransferable and does not cover normal wear and tear or any malfunction, failure, or defect resulting from misuse, abuse, neglect, alteration, modification, or improper installation. To the fullest extent permitted by the applicable state law, Enertites shall not be liable to the purchaser or end user customer of Enertites products for direct, incidental, or consequential damages even if Enertites has been advised of the possibility of such damages. Enertites' total liability under this or any other warranty, express or implied, is limited to repair, replacement or refund. Repair, replacement or refund are the sole and exclusive remedies for breach of warranty or any other legal theory.



© 2020 Enerlites Inc. CA, U.S.A. WWW.ENERLITES.COM 0204200155-01 REV 20230802